

# Investor Relations 2022 3Q





### Disclaimer

The financial data included is based on K-IFRS consolidated basis and prior to external audit, it is subject to change.

This presentation is provided only as a reference material.

Daewoo Engineering & Construction assumes no responsibility for investment decisions.

We trust your investment decisions will be based on your own independent judgement.



### Contents

### 01 3Q Business Highlights

New Orders / Order Backlogs / Sales Revenue / Gross Profit / Operating Profit
Summary of Financial Statement

#### 02 Business Plan Achievement rate

**New Orders / Revenue** 

Housing Pre-sale / 2022 Housing Pre-sale Performace and Plan



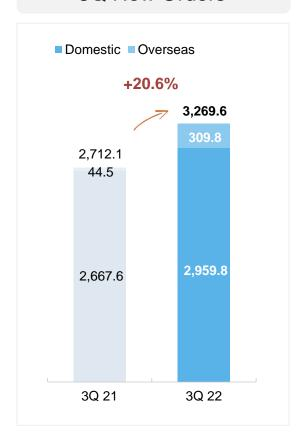
— 3Q Business Highlights —



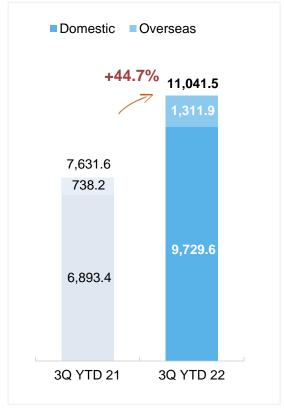
### **New Orders**

#### 22.3Q Accumulated New Orders 11.04 trillion won

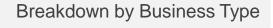


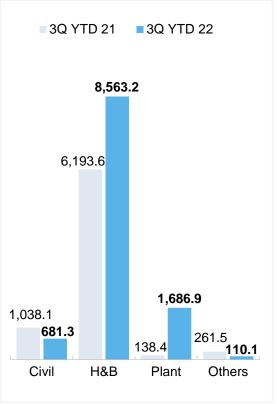


#### 3Q YTD New Orders



#### (Unit: KRW bn)





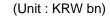
\*H&B: Housing & Building

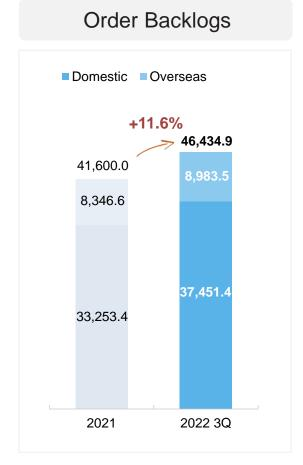
\*Others: Subsidiaries & etc.

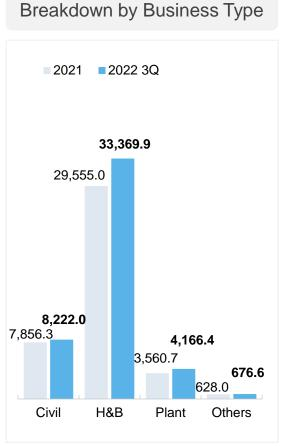


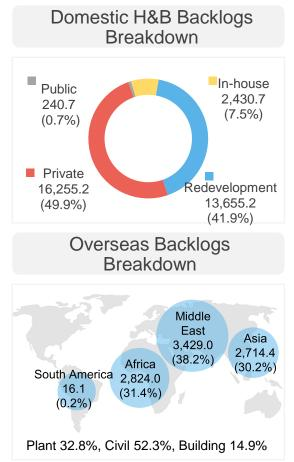
## **Order Backlogs**

#### 22.3Q Order Backlogs 46.4 trillion won







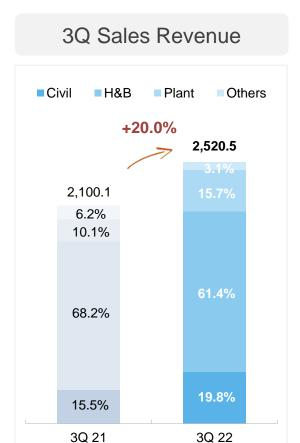


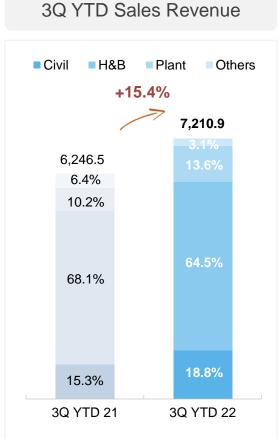


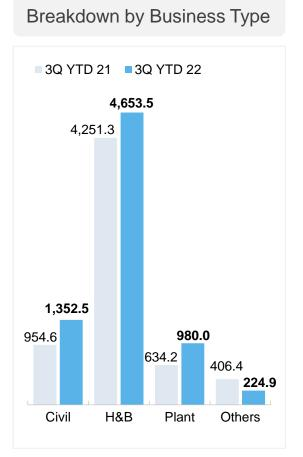
(Unit: KRW bn)

### Sales Revenue

#### 22.3Q Accumulated Sales Revenue 7.21 trillion won







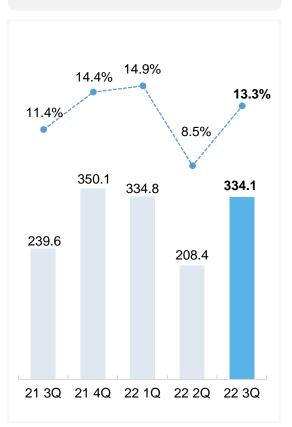


## **Gross Profit**

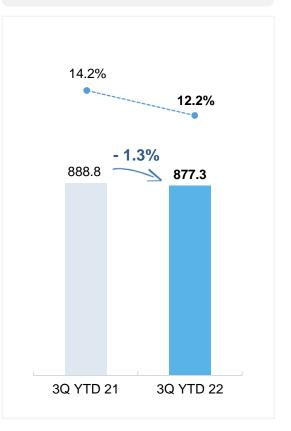
#### 22.3Q Accumulated Gross Profit 877.3 billion won

(Unit : KRW bn)

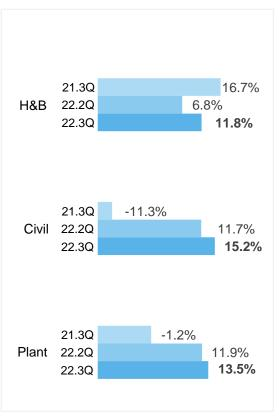
#### 3Q Gross Profit & GPM



#### 3Q YTD Gross Profit & GPM



#### Breakdown by Business Type





(Unit: KRW bn)

## **Operating Profit**

21 3Q 21 4Q 22 1Q 22 2Q 22 3Q

#### 2022 3Q Accumulated Operating Profit 513.2 billion won

3Q YTD Operating Profit & OPM 3Q Operating Profit & OPM 3Q YTD SG&A Expenses 9.8% 8.4% 8.5% 8.2% 5.4% 3.5% - 3.9% 534.0 221.3 513.2 +2.6% 205.5 204.3 364.1 354.8 112.3 86.4

3Q YTD 22

3Q YTD 21

3Q YTD 22

3Q YTD 21



## Summary of Financial Statement

(Unit: KRW bn)

#### **Income Statement**

Account	2021 3Q	2022 3Q						
Sales Revenue	6,246.5	7,210.9						
Gross Profit	888.8	877.3						
Gross Profit Margin	14.2%	12.2%						
Operating Profit	534.0	513.2						
Operating Profit Margin	8.5%	7.1%						
Other non-operating Income and Expenses	-14.0	27.7						
Finance Income and Costs	-12.8	-0.2						
Pre-tax Profit	507.2	540.7						
Net Profit	376.3	396.4						
Net Profit Margin	6.0%	5.5%						

### **Balance Sheet**

Account	2021	2022 3Q		
Total Assets	10,458.0	11,224.0		
Current Assets	7,148.9	7,998.7		
Cash & Cash Equivalents	1,061.0	,061.0 1,140.8		
Financial Instrument Assets	1,199.8 1,091.6			
Total Liabilities	7,241.6	7,485.9		
Current Liabilities	5,049.0	5,559.5 1,661.0		
Borrowing	1,504.7			
Lease Liabilities	444.5	412.9		
Total Equity	3,216.4	3,738.1		
Account	2021	2022 3Q		
Debt Ratio	225.1%	200.3%		
PF Loan Guarantee	434.1	1,172.6		
Un-started PF Balance	243.1	949.6		



— Business Plan Achievement —

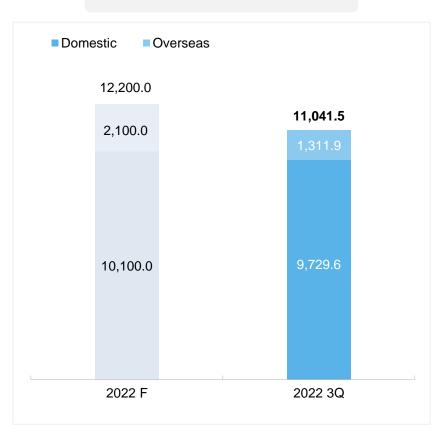


## **New Orders**

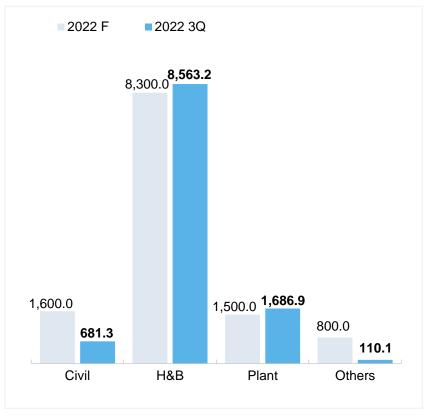
2022 Achievement rate **90.5%** (Domestic 96.3%, Overseas 62.5%)

(Unit: KRW bn)

#### 2022 Achievement



#### Achievement by Business Type



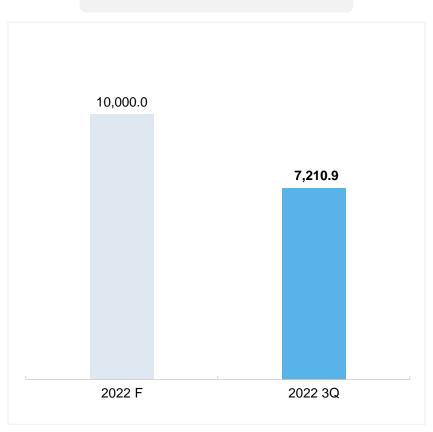


## Sales Revenue

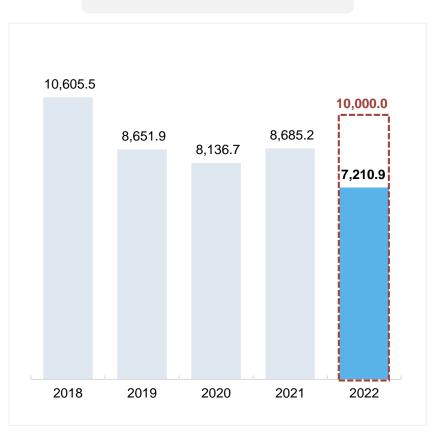
#### 2022 Achievement rate 72.1%

(Unit: KRW bn)

#### 2022 Achievement



#### Past Sales Revenue



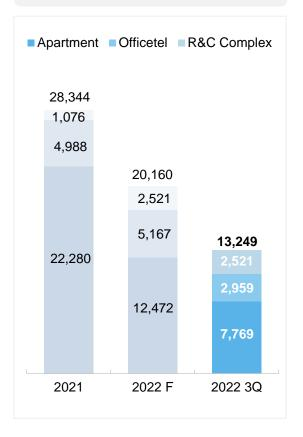


## Housing Pre-Sale

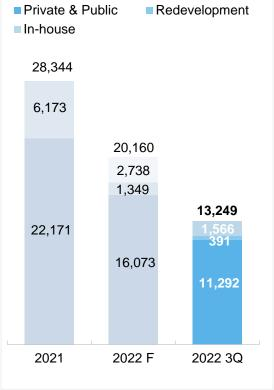
#### 2022 Achievement rate 65.7%

(Unit: KRW bn)

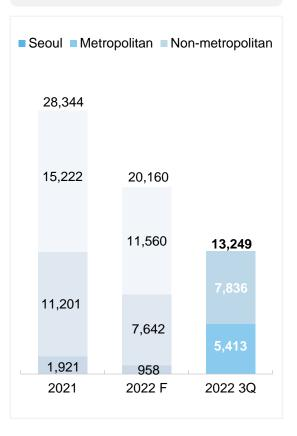
#### Breakdown by Housing Type



#### Breakdown by Supply Type



#### Breakdown by Region





## 2022 Housing Pre-sale Performance and Plan

Term	PJ Name	Unit	Location	Term	PJ Name	Unit	Location
1Q	Dalseo Prugio Signature	993	Daegu	3Q	Gwangyang Prugio Centerpark	992	Jeolla
	Jije Station Prugio Eliarts	812	Gyeonggi		Baekun Lake Prugio	842	Gyeonggi
	Etc.	1,248	-		Pohang Prugio Marinecity	678	Gyeongsang
2Q	West Chungju Prugio The First	1,169	Chungcheong		Eumseong Prugio Markver	644	Chungcheong
	Eumseong Prugio	075		4Q	Etc.	1,149	-
	Centerpeak	875	Chungcheong		Yangju Stn Prugio The Edition	1,172	Gyeonggi
	Yeongtong Prugio Trecents	796	Gyeonggi		Daejeon Dunsan O/T	832	Daejeon
	Yeongtong Prugio Finever	770	Gyeonggi		Jinju Innocity Prugio Firstcity	792	Gyeongsang
	Unjeong Prugio Parkline	664	Gyeonggi		Eco Delta City Prugio Lynn	709	Busan
	Etc.	1,617	-		Etc.	3,406	-
				Total	2	0,160	

