

Investor Relations 2024 1Q



Nigeria Indorama Fertilizer Train 2 | 2,300 MTPD of ammonia and 4,000 MTPD of urea production plant



Disclaimer

The financial data included is based on K-IFRS consolidated basis and prior to external audit, it is subject to change.

This presentation is provided solely as reference material. Daewoo Engineering & Construction assumes no responsibility for investment decisions. We trust that your investment decisions will be based on your independent judgement.



Contents

01. 1Q Business Highlights

New Orders / Order Backlogs / Sales Revenue / Gross Profit / Operating Profit

Summary of Financial Statement

02. Business Plan Achievement Rate

New Orders / Sales Revenue

Housing Pre-sale / 2024 Housing Pre-sale Performance and Plan



— 1Q Business Highlights —

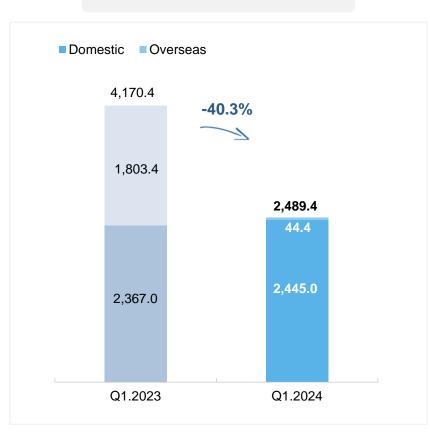


New Orders

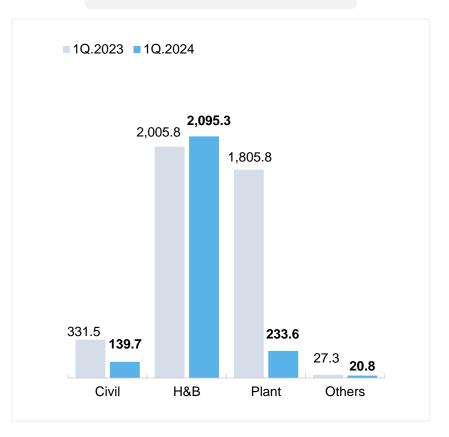
New Orders as of Q1.24: 2.49 trillion won

(Unit: KRW bn)

New Orders



Breakdown by Business Type

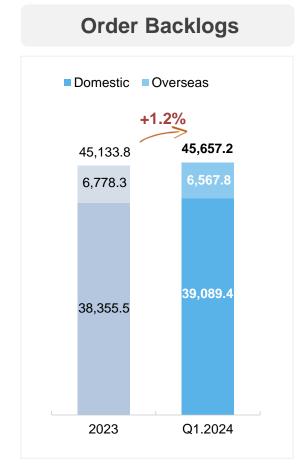


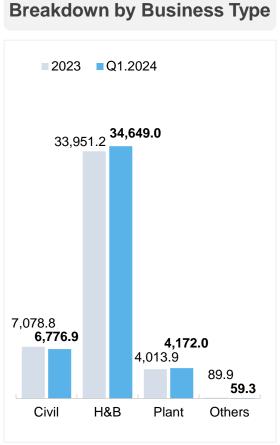


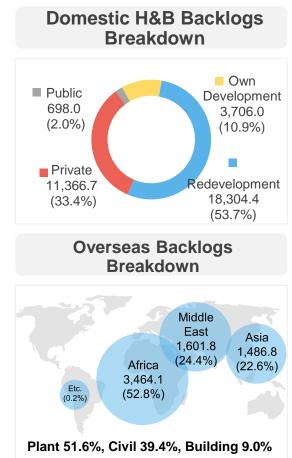
Order Backlogs

Order Backlogs as of Q1.24: 45.66 trillion won

(Unit: KRW bn)







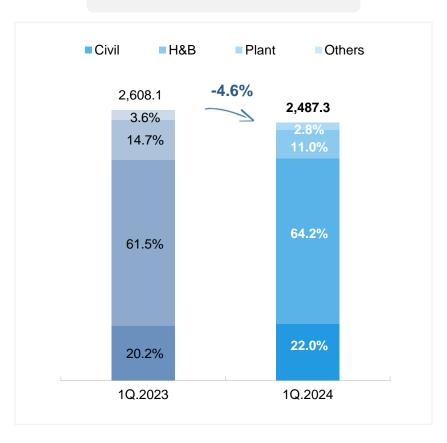


Sales Revenue

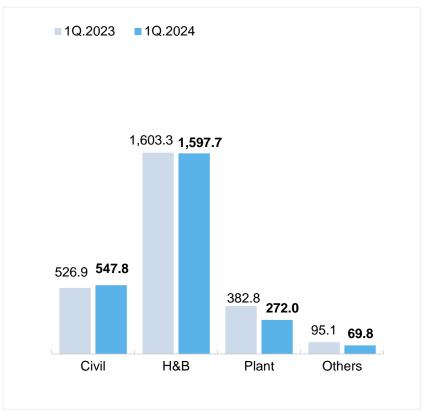
Sales Revenue as of Q1.24: 2.49 trillion won

(Unit: KRW bn)

Sales Revenue



Breakdown by Business Type



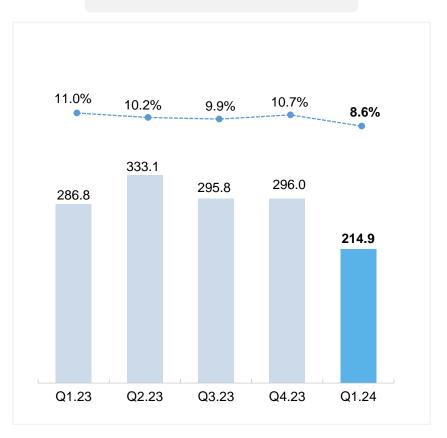


Gross Profit

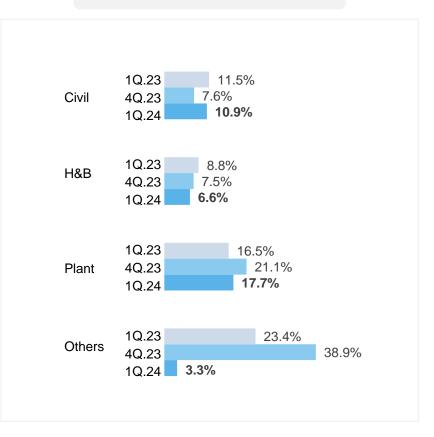
Gross Profit as of Q1.24: 214.9 billion won

(Unit: KRW bn)

Accumulated Gross Profit & GPM



Breakdown by Business Type



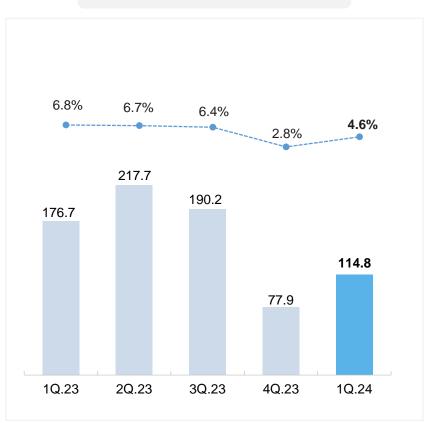


Operating Profit

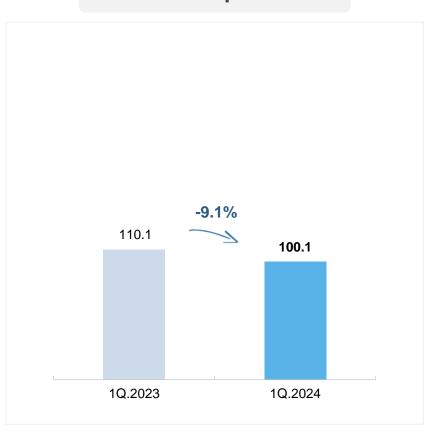
Operating Profit as of Q1.24: 114.8 billion won

(Unit: KRW bn)

Operating Profit & OPM



SG&A Expenses





Summary of Financial Statement

(Unit: KRW bn)

Income Statement

1Q.2023	1Q.2024
2,608.1	2,487.3
286.8	214.9
11.0%	8.6%
176.7	114.8
6.8%	4.6%
-43.8	31.0
-3.0	-9.4
129.9	136.4
98.3	91.5
3.8%	3.7%
	2,608.1 286.8 11.0% 176.7 6.8% -43.8 -3.0 129.9 98.3

Balance Sheet

Account	2023	1Q.2024		
Total Assets	11,243.1	12,154.3		
Current Assets	8,021.1	8,847.9		
Cash & Cash Equivalents	981.6	.6 1,457.2		
Financial Instrument Assets	697.1	694.3		
Total Liabilities	7,181.2	8,040.6		
Current Liabilities	5,033.5	5,220.7		
Borrowing	2,340.2	3,136.6		
Lease Liabilities	364.6	354.5		
Total Equity	4,061.9	4,113.7		
Account	2023	1Q.2024		
Debt Ratio	176.8%	195.5%		
PF Loan Guarantee	1,054.1	977.6		
Un-started PF Balance	679.3	607.7		



— Business Plan Achievement Rate —

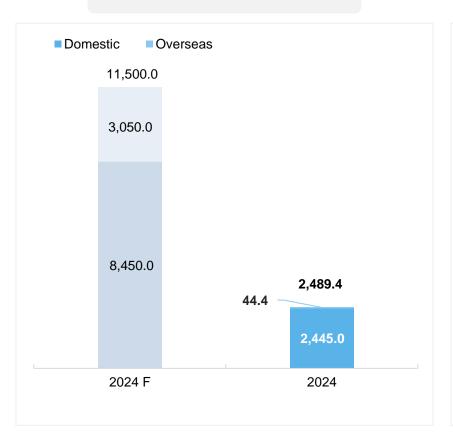


New Orders

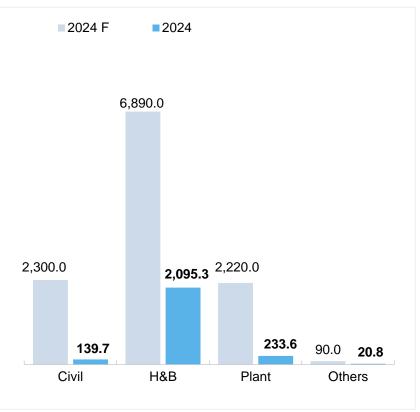
2024 Achievement rate 21.6% (Domestic 28.9%, Overseas 1.5%)

(Unit: KRW bn)

2024 Achievement



Achievement by Business Type



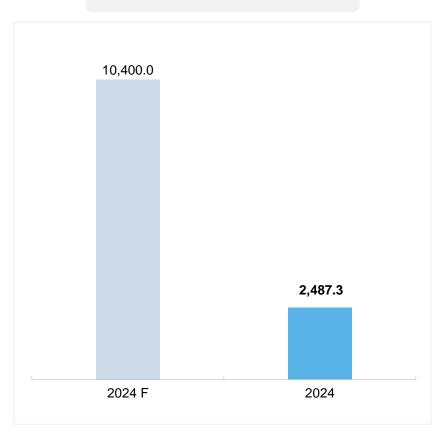


Sales Revenue

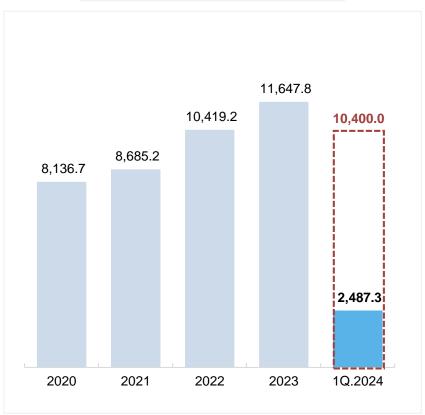
2024 Achievement rate 23.9%

(Unit: KRW bn)

2024 Achievement



Sales Revenue by year

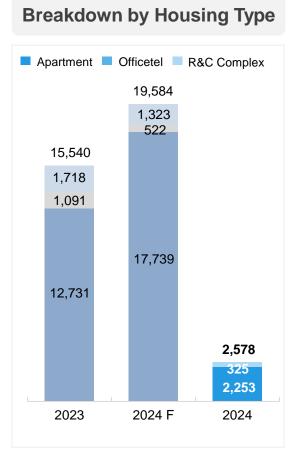


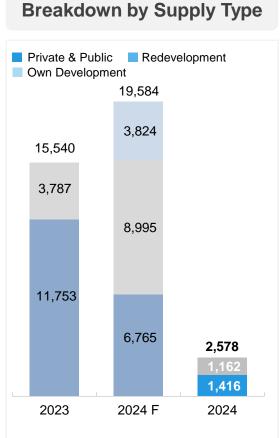


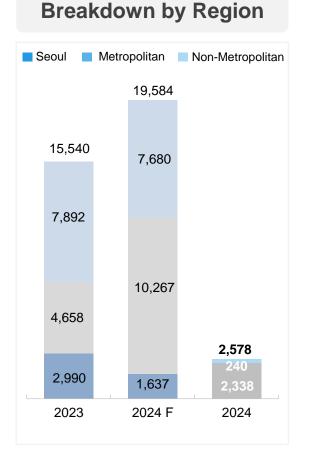
Housing Pre-Sale

2024 Achievement rate 13.2%

(Unit : Household)









2024 Housing Pre-sale Performance and Plan

Term	PJ Name	Unit	Location	Term	PJ Name	Unit	Location	
Q1	Songnae Stn Prugio Centbien	1,045	Gyeonggi	Q3	Pyeongtaek Braincity 3BL Housing	997	Gyeonggi	
	Pyeongtaek Prugio Centerfine	851	Gyeonggi		Sansung Stn Heristone(Union)	921	Gyeonggi	
	Baekwoon Lake Prugio	325	Gyeonggi		Q3	Incheon Hagik 3 District Redevelopment	764	Incheon
	Etc.	357	-		Redevelopment			
Q2	Yongin Prugio One Cluster	1,681	Gyeonggi		Incheon Geomdan AA28BL Housing	413	Incheon	
	Tangjeong Prugio Center				Etc.	1,692	_	
	Park(C1BL)	1,416	Chungcheong	Q4		,		
	Daejeon Doan 2-5 District 29BL, 31BL Housing	1,514	Daejeon		Incheon Hagik 3 District Redevelopment(Union)	736	Incheon	
	Geumjeong Stn Prugio Grand Bleu	1,072	Gyeonggi		Busan Anrak1 District Reconstruction(Union)	993	Busan	
	Radieuse Park Prugio	1,003	Seoul	Total		19,584		
	Blanc Summit 74	998	Busan					
	Etc.	2,806	-					

