

**Investor Relations 2021** 

## Daewoo Engineering & Construction

2021.3Q Business Performance

### **Disclaimer**

The financial data included is based on K-IFRS consolidated basis and prior to external audit, it is subject to change.

This presentation is provided only as a reference material. Daewoo Engineering & Construction assumes no responsibility for investment decisions. We trust your investment decisions will be based on your own independent judgment.

### **Contents**

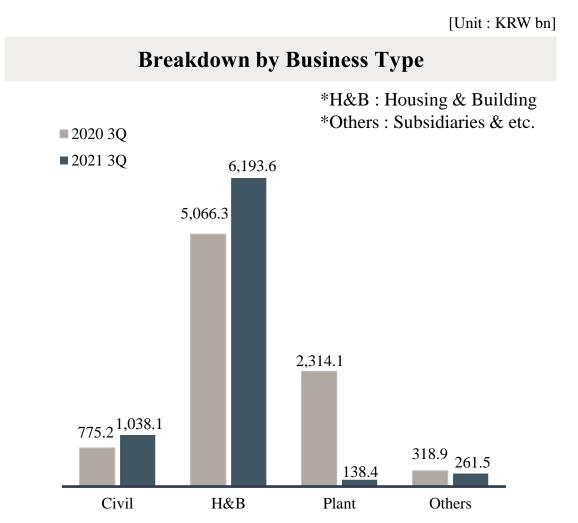
	1. New Orders				
	2. Order Backlogs				
2021. 3Q Business	3. Sales Revenue				
Highlights	4. Gross Profit				
	5. Operating Profit				
	6. Summary of Financial Statement				
	1. New Orders				
Business Plan	2. Sales Revenue				
Achievement rate	3. Housing Pre-sale				
	4. 2021 Housing Pre-sale Performance and Plan				

2021.3Q Business Highlights

### 1. New Orders

• 21.3Q Accumulated New orders: 7.63 trillion won





### 2. Order Backlogs

38,113.2

8,130.8

29,982.4

2020

• 21.3Q Order backlogs: 40.5 trillion won

**Yearly Trend** 

+6.4%

40,534.0

8,400.2

32,133.8

2021 3Q

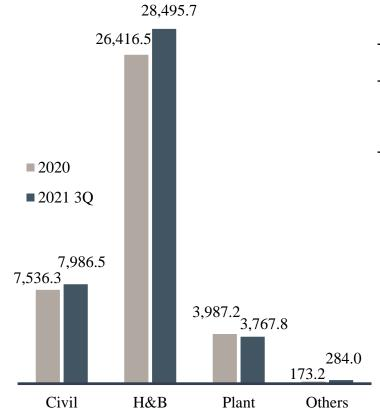
[Unit : KRW bn]

#### Domestic H&B and Overseas Backlogs Breakdown


#### <Domestic H&B Backlogs Breakdown>

Redevelopment	Private	Public	In-house
12,991.6	12,769.8	481.2	1,784.5
(46.4%)	(45.5%)	(1.7%)	(6.4%)

### **Breakdown by Business Type**



#### <Overseas Backlogs Breakdown>



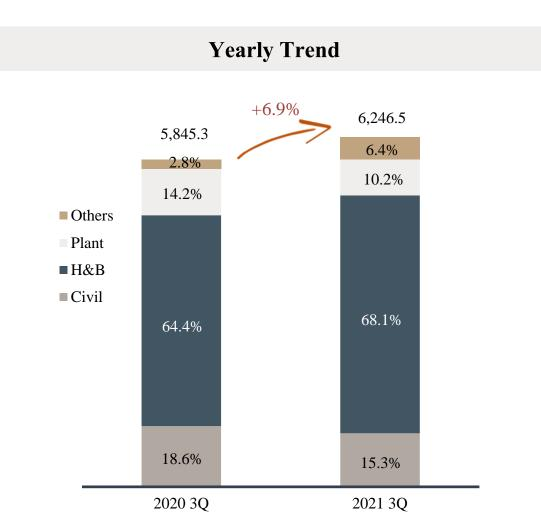
▶ Plant 36.6%, Civil 56.1%, Building 7.3%

Overseas

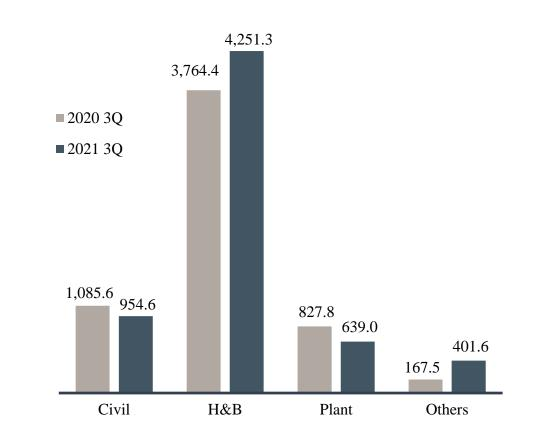
■ Domestic

### 3. Sales Revenue

• 21.3Q Accumulated Sales Revenue : 6.25 trillion won (+6.9% yoy)



### **Breadown by Business Type**



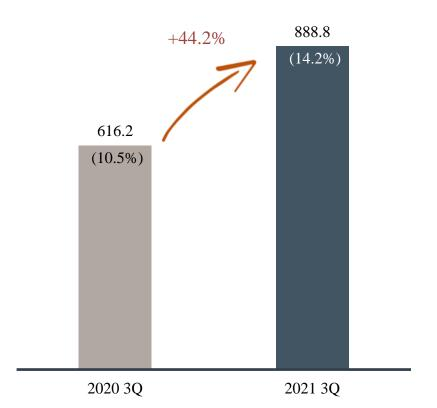
[Unit: KRW bn]

### 4. Gross Profit (%)

• 21.3Q Accumulated Gross Profit : 888.8 billion won (GPM 10.5%  $\rightarrow$  14.2%)

[Unit: KRW bn]

#### **Gross Profit & GPM**



### **Breakdown by Business Type & GPM**

	2020 3Q		2020 3Q		2021	3Q
Civil	10.1	0.9%	(30.8)	-3.2%		
Housing & Building	546.6	14.5%	725.4	17.1%		
Plant	46.6	5.6%	68.2	10.7%		
Subsidiaries & etc.	12.9	7.7%	126.0	31.4%		
Total	616.2	10.5%	888.8	14.2%		

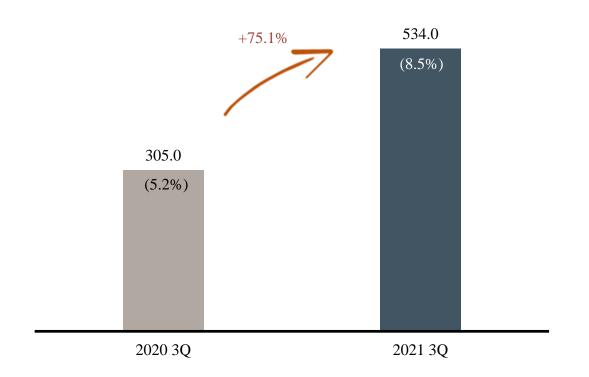
### 5. Operating Profit (%)

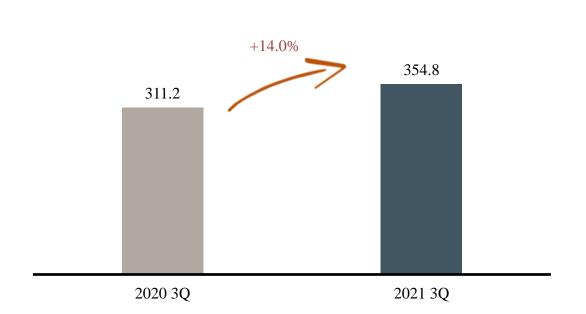
• 21.3Q Accumulated Operating Profit : 534.0 billion won (OPM 5.2%  $\rightarrow$  8.5%)

[Unit : KRW bn]









### 6. Summary of Financial Statement

#### [Unit: KRW bn]

### **Summary of Income Statement**

Account	2020 3Q	2021 3Q
Sales Revenue	5,845.3	6,246.5
Gross Profit (%)	616.2 (10.5%)	888.8 (14.2%)
Operating Profit (%)	305.0 (5.2%)	534.0 (8.5%)
Other Expenses	-46.4	-14.0
Net Financial Cost	-50.3	-12.8
Pre-tax Profit	208.3	507.2
Net Profit (%)	170.3 (2.9%)	376.3 (6.0%)

### **Summary of Balance Sheet**

Account	2020	2021 3Q
Total Asset	9,305.9	10,053.8
Current Asset	5,973.1	6,725.6
Cash & Cash Equivalents	806.5	910.7
Total Liability	6,628.9	6,937.9
Current Liability	4,936.4	4,702.1
Borrowing	1,990.1	1,485.8
Total Equity	2,677.0	3,115.9

Account	2020	2021 3Q
Debt Ratio	247.6%	222.7%
PF Loan Guarantee	372.0	413.2
Un-started PF Balance	132.8	222.2

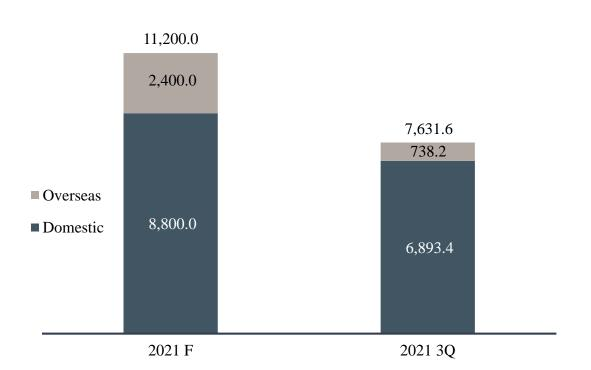
### Business Plan Achievement

### 1. New Orders

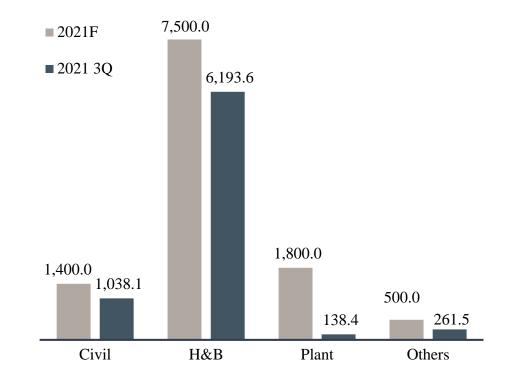
• 2021 Achievement rate: 68.1% (Domestic 78.3%, Overseas 30.8%)

[Unit: KRW bn]





### **Achievement by Business Type**

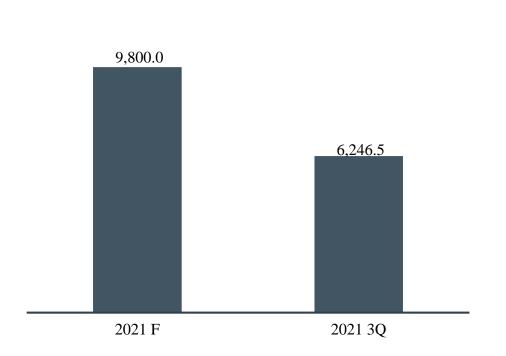


### 2. Sales Revenue

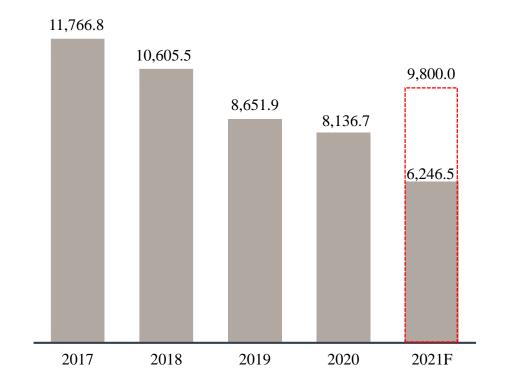
• 2021 Achievement rate: 63.7%

[Unit : KRW bn]

#### **2021 Achievement**



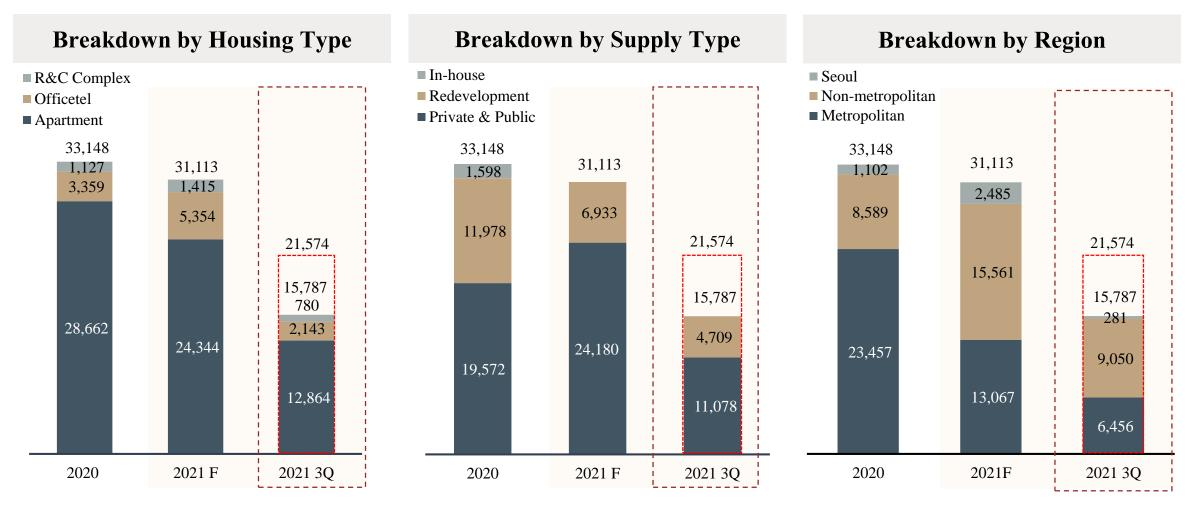
#### **Past Sales Revenue**



### 3. Housing Pre-Sale

• 2021 Achievement rate: 50.7% (15,787 units, Pre-sale), 69.3% (21,574 units, included construction start)

[Unit : Household]



### 4. 2021 Housing Pre-Sale Performance and Plan

[Unit : Household]
--------------------

Term	PJ Name	Unit	Location
	Gimhae An-dong 2nd Apt.	1,380	An-dong, Gimhae-si, Gyeongsangnam-do
1Q	Suseong The Palace Prugio TheSharp	582	Pa-dong, Suseong-gu, Daegu
IQ	Gwangyang Prugio The Central	565	Hwanggeum-dong, Gwangyang-si, Jeollanam-do
	Etc.	1,419	-
	Songlim Park Prugio	2,006	Songlim-dong, Dong-gu, Inchen
	Yonggye-dong Prugio Artverus	1,313	Yonggye-dong, Dong-gu, Daegu
	Gwangmyeong 2R redevelopment(Union)	969	Gwangmyeong 1-dong, Gwangmyeong-si, Gyeonggi-do
2Q	Iksan Prugio The First	674	Wangggung-myeon, Iksan-si, Jeollabuk-do
	Univ. Of Education Stn Prugio Treahills	666	Icheon-dong, Nam-gu, Daegu
	Anyang Proudhill(Union)	592	Dongan-gu, Anyang-si, Gyeonggi-do
	Etc.	929	-

	Term	PJ Name	Unit	Location
		Gyeongseo Cheongna Prugio Treaciel	1,522	Gyeongseo-dong, Seo-gu, Incheon
	3Q	Gumi Prugio Centralpark	819	Wonho-ri, Gumi-si, Gyeongsangbuk-do
		Etc.	2,351	-
		Unjeong Prugio Parscena	1,745	Daryul-dong, Paju-si, Gyeonngi-do
		Gumi Prugio Eliforecity	1,722	Geoui-dong, Gumi-si, Gyeongsangbuk-do
	40	Anyang 1-dong Jinheung Reconstruction (Union)	1,114	Manan-gu, Anyang-si, Gyeonggi-do
	4Q	Eumseong Sungbon B3BL	1,048	Daeso-myeon, Eumseong-gun, Chungcheongbuk-do
		Yeonhui Park Prugio La-clair	985	Gyeongseo-dong, Seo-gu, Incheon
		Etc.	8,712	-
	-	Total	31,113	-
	-	delayed sales after construction started (YTD)	5,787	-

# Thank you

